

Clorox Commercial Solutions® products for disinfecting, removing mold and mildew, and emergency water disinfection.

	Clorox Commercial Solutions® Clorox® Germicidal Bleach	Clorox Commercial Solutions® Clorox® Clean-Up® + Bleach	Clorox Commercial Solutions® Pine-Sol® Multi-Surface Cleaner	Clorox Commercial Solutions® Disinfecting Wipes	Clorox Commercial Solutions® Tilex® Mold & Mildew Remover
Disinfects to kill 99.9% of germs and bacteria	•	•		✓	✓
Remove mold and mildew stains	✓	✓			✓
Can be used for emergency water disinfection	•				

General Disinfection & Sanitization

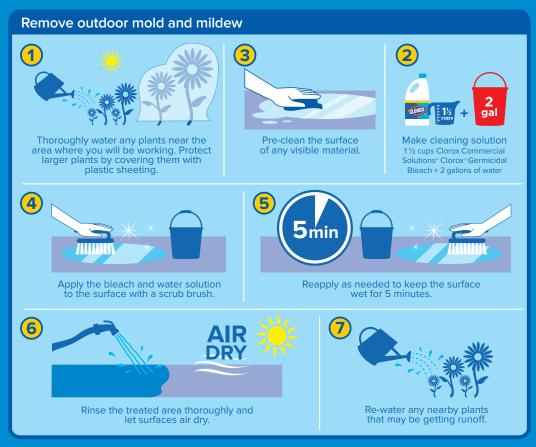






Remove Mold & Mildew

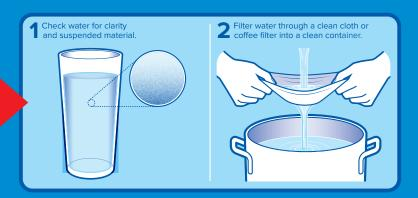


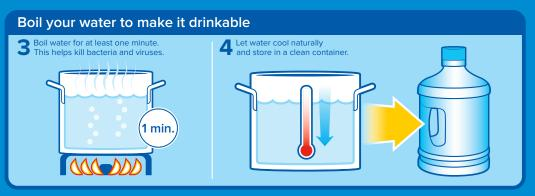


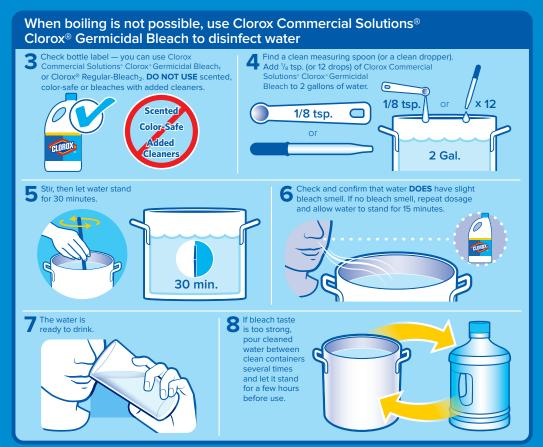


Disinfect water in case of emergency

ALWAYS start by doing the following









Protect Yourself from Mosquitoes

Protect & Prevent AVOID MOSQUITO BITES







ELIMINATE STANDING WATER

KEEP MOSQUITOES OUTSIDE

Stay in places with air conditioning or that use window and door screens.

Empty containers that hold water around your home or facility could become breeding grounds for mosquitoes. Pre-wash containers, then wipe with a bleach solution (½ cup Clorox Commercial Solutions® Clorox® Germicidal Bleach to 1 gallon water) and allow the solution to contact the surface for at least 5 minutes. Rinse well and air dry.



SLEEP WITH A NET

If you're overseas or outside and unable to protect yourself from mosquito bites, sleep under a mosquito net.



Use Environmental Protection Agencyregistered insect repellents. (Read label prior to use on children.)



NOTE: Information intended for use by consumers in those geographic areas affected by Zika, dengue and chikungunya.

Protect Yourself from Mosquitoes

Clean & Disinfect

4 STEPS USING BLEACH



NOTE: Information intended for use by consumers in those geographic areas affected by Zika, dengue and chikungunya.

